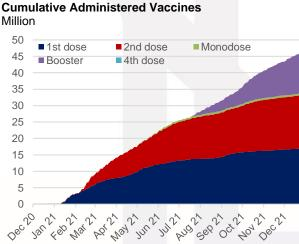


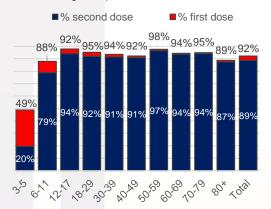
January 24th, 2022

# An Update on COVID-19 in Chile

More than 46 million vaccines have been administered, with 88.8% of the target population completing the process (73.4% in the population under 18 years and 92.6% in the population over 18 years). Chile stands out for being the country with the largest share of population vaccinated with booster doses, reaching 64 per 100 inhabitants. In total, 12.2 million booster doses have been administered. Chile has begun the 4<sup>th</sup> dose vaccination process, starting with the immunocompromised population and healthcare workers.

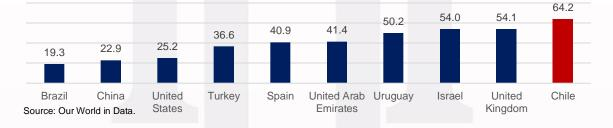


Administered Doses per Age Group Percent of Target Population



#### **Booster Doses Administered**

Percent of Total Population, as of January 24, 2022.



Chile has received more than 50.9 million vaccines, mostly from SINOVAC and Pfizer-BioNTech.

COVID-19 Vaccine Doses per Supplier: Received & Pending



10,000,000 20,000,000 30,000,000 40,000,000 50,000,000 60,000,000 70,000,000

### www.hacienda.cl Authorized for public distribution



16

14

12

10

8

6

4

2

0

Mar

PSN2

Ministerio de Hacienda

#### January 24<sup>th</sup>, 2022

During last weeks cases have been increasing as well PCR test positivity rates. Although both indicators have increased strongly, ICU occupancy levels, deaths and hospital capacity remain at moderate levels.

#### **COVID-19 Cases in Chile**

22222222222

Intra Belocho Con a Color

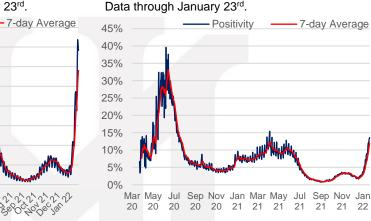
SN3

JUN

People (thousands), Data through January 23rd.

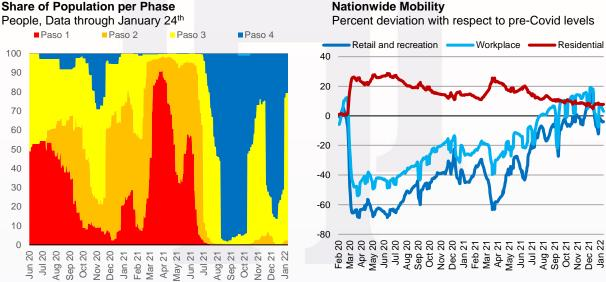
- New cases

# **PCR Test Positivity Rate**



Currently, 21% of the national population is in Paso 4 (Step 4), with 2 regions reaching a 90% of its population in Paso 4 or Paso 5.

200



2

## Ministry of Finance of Chile Investor Relations Office

January 24th, 2022

Ministerio de Hacienda Gobierno de Chile

**Critical beds** 

5

5

4

4

3

3

2

2

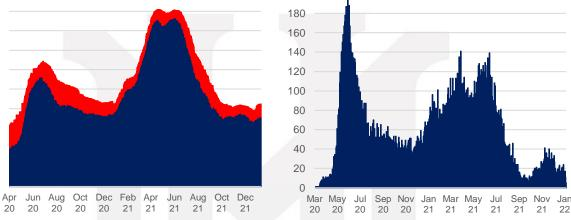
1

1

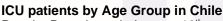
0

20

ICU patients have slightly increased, critical bed capacity has moderated. **COVID-19 related Deaths** Thousands, Data through January 23th. People, Data through January 20<sup>th</sup>. Available 200

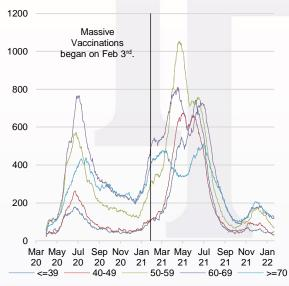


ICU patients have mantained during the last week in all age groups. The average age of ICU patients has stabilized.



In use

People, Data through January 16<sup>th</sup>.



Average Age of ICU patients in Chile Age, data through January 16<sup>th</sup>.



Source: Ministry of Health